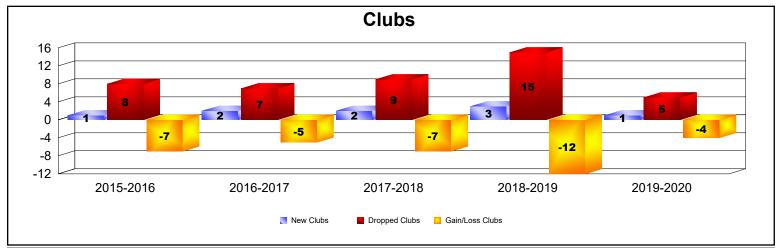
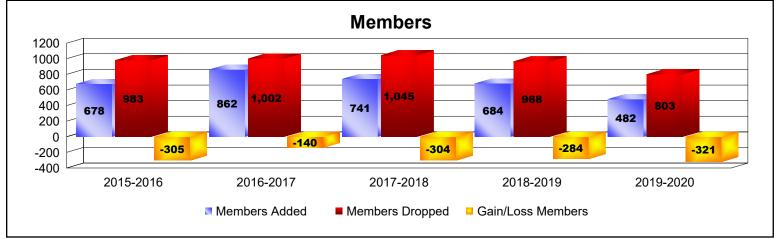
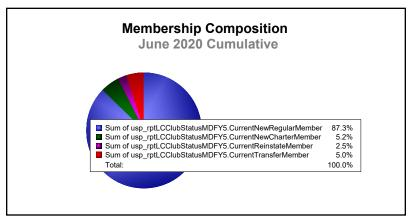
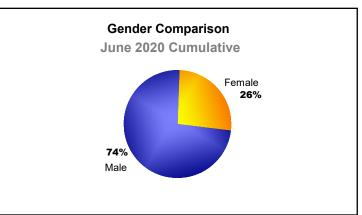
## **Multiple District 9**

Year	New Clubs	Dropped Clubs	Gain/ Loss Clubs	New Members	Charter Members	Reinstate Members	Transfer Members	Total Member Added	Total Members Dropped	Gain/ Loss Members
2015-2016	1	8	-7	584	34	28	32	678	983	-305
2016-2017	2	7	-5	721	71	31	39	862	1,002	-140
2017-2018	2	9	-7	597	60	60	24	741	1,045	-304
2018-2019	3	15	-12	513	86	44	41	684	968	-284
2019-2020	1	5	-4	421	25	12	24	482	803	-321
Average	2	9	-7	567	55	35	32	689	960	-271









MBR0065 Page 1 of 1 9/9/2020 2:55:58AM